Priority Queues

T. M. Murali

August 31, 2009

Motivation: Sort a List of Numbers

Sort

INSTANCE: Nonempty list $x_1, x_2, ..., x_n$ of integers.

SOLUTION: A permutation $y_1, y_2, ..., y_n$ of $x_1, x_2, ..., x_n$ such that $y_i \le y_{i+1}$, for all $1 \le i < n$.

Motivation: Sort a List of Numbers

Sort

INSTANCE: Nonempty list x_1, x_2, \ldots, x_n of integers.

SOLUTION: A permutation y_1, y_2, \dots, y_n of x_1, x_2, \dots, x_n such that $y_i < y_{i+1}$, for all 1 < i < n.

- ► Possible algorithm:
 - ▶ Store all the numbers in a data structure D.
 - ► Repeatedly find the smallest number in D, output it, and remove it.

Motivation: Sort a List of Numbers

Sort

INSTANCE: Nonempty list x_1, x_2, \ldots, x_n of integers.

SOLUTION: A permutation y_1, y_2, \dots, y_n of x_1, x_2, \dots, x_n such that $y_i < y_{i+1}$, for all 1 < i < n.

- ► Possible algorithm:
 - Store all the numbers in a data structure D.
 - ► Repeatedly find the smallest number in D, output it, and remove it.
- ▶ To get $O(n \log n)$ running time, each "find minimum" step must take $O(\log n)$ time.

Data structure must support insertion, finding minimum, and deleting minimum.

Data structure must support insertion, finding minimum, and deleting minimum.

List

Data structure must support insertion, finding minimum, and deleting minimum.

List Insertion and deletion take O(1) time but finding minimum requires scanning the list and takes $\Omega(n)$ time.

Data structure must support insertion, finding minimum, and deleting minimum.

List Insertion and deletion take O(1) time but finding minimum requires scanning the list and takes $\Omega(n)$ time.

Sorted array

Data structure must support insertion, finding minimum, and deleting minimum.

- List Insertion and deletion take O(1) time but finding minimum requires scanning the list and takes $\Omega(n)$ time.
- Sorted array Finding minimum takes O(1) time but insertion and deletion can take $\Omega(n)$ time in the worst case.

Priority Queue

- ▶ Store a set S of elements, where each element v has a priority value key(v).
- ► Smaller key values ≡ higher priorities.
- ▶ Operations supported: find the element with smallest key, remove the smallest element, update the key of an element, insert an element, delete an element.
- ► Key update and element deletion require knowledge of the position of the element in the priority queue.

- ► Combine benefits of both lists and sorted arrays.
- Conceptually, a heap is a balanced binary tree.
- ▶ Heap order: For every element v at a node i, the element w at i's parent satisfies $\text{key}(w) \leq \text{key}(v)$.

- Combine benefits of both lists and sorted arrays.
- Conceptually, a heap is a balanced binary tree.
- ▶ Heap order: For every element v at a node i, the element w at i's parent satisfies $\text{key}(w) \leq \text{key}(v)$.
- ▶ We can implement a heap in a pointer-based data structure.

- ▶ Combine benefits of both lists and sorted arrays.
- Conceptually, a heap is a balanced binary tree.
- ▶ Heap order: For every element v at a node i, the element w at i's parent satisfies $\text{key}(w) \leq \text{key}(v)$.
- ▶ We can implement a heap in a pointer-based data structure.
- \triangleright Alternatively, assume maximum number N of elements is known in advance.
- Store nodes of the heap in an array.
 - Node at index i has children at indices 2i and 2i + 1 and parent at index $\lfloor i/2 \rfloor$.
 - Index 1 is the root.
 - ▶ How do you know that a node at index i is a leaf?

- Combine benefits of both lists and sorted arrays.
- Conceptually, a heap is a balanced binary tree.
- ▶ Heap order: For every element v at a node i, the element w at i's parent satisfies $\text{key}(w) \leq \text{key}(v)$.
- ▶ We can implement a heap in a pointer-based data structure.
- \triangleright Alternatively, assume maximum number N of elements is known in advance.
- Store nodes of the heap in an array.
 - ▶ Node at index i has children at indices 2i and 2i + 1 and parent at index $\lfloor i/2 \rfloor$.
 - Index 1 is the root.
 - ▶ How do you know that a node at index i is a leaf? If 2i > n, the number of elements in the heap.

Example of a Heap

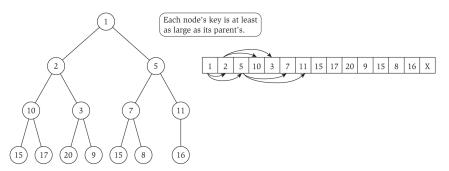


Figure 2.3 Values in a heap shown as a binary tree on the left, and represented as an array on the right. The arrows show the children for the top three nodes in the tree.

Inserting an Element: Heapify-up

- 1. Insert new element at index n+1.
- 2. Fix heap order using Heapify-up(H, n + 1).

```
Heapify-up(H,i):
   If i > 1 then
    let j = \operatorname{parent}(i) = \lfloor i/2 \rfloor
        If key[H[i]] < key[H[j]] then
        swap the array entries H[i] and H[j]
        Heapify-up(H,j)
        Endif
Endif</pre>
```

Example of Heapify-up

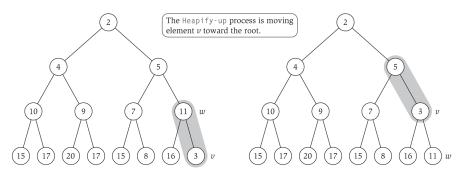


Figure 2.4 The Heapify-up process. Key 3 (at position 16) is too small (on the left). After swapping keys 3 and 11, the heap violation moves one step closer to the root of the tree (on the right).

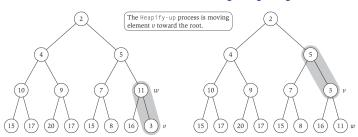


Figure 2.4 The Heapify-up process. Key 3 (at position 16) is too small (on the left). After swapping keys 3 and 11, the heap violation moves one step closer to the root of the tree (on the right).

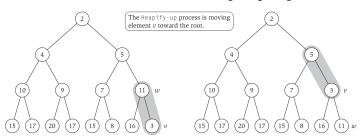


Figure 2.4 The Heapify-up process. Key 3 (at position 16) is too small (on the left). After swapping keys 3 and 11, the heap violation moves one step closer to the root of the tree (on the right).

- ▶ H is almost a heap with key of H[i] too small if there is a value $\alpha \ge \ker(H[i])$ such that increasing $\ker(H[i])$ to α makes H a heap.
- ▶ Prove by induction on *i*.




Figure 2.4 The Heapify-up process. Key 3 (at position 16) is too small (on the left). After swapping keys 3 and 11, the heap violation moves one step closer to the root of the tree (on the right).

- ▶ H is almost a heap with key of H[i] too small if there is a value $\alpha \ge \ker(H[i])$ such that increasing $\ker(H[i])$ to α makes H a heap.
- ▶ Prove by induction on *i*.
- ▶ Proof base case: i = 1.
- ▶ Proof inductive step: If H is almost a heap with key of H[i] too small, after Heapify-up(H,i), H is a heap or almost a heap with the key of H[j] too small

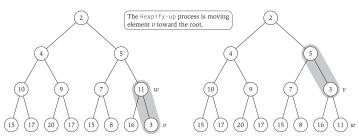


Figure 2.4 The Heapify-up process. Key 3 (at position 16) is too small (on the left). After swapping keys 3 and 11, the heap violation moves one step closer to the root of the tree (on the right).

- ▶ H is almost a heap with key of H[i] too small if there is a value $\alpha \ge \ker(H[i])$ such that increasing $\ker(H[i])$ to α makes H a heap.
- Prove by induction on i.
- ▶ Proof base case: i = 1.
- ▶ Proof inductive step: If H is almost a heap with key of H[i] too small, after Heapify-up(H, i), H is a heap or almost a heap with the key of H[j] too small.
- ightharpoonup Running time is $O(\log i)$.

Deleting an Element: Heapify-down

- ▶ Suppose H has n+1 elements.
- 1. Delete element at H[i] by moving element at H[n+1] to H[i].
- 2. If element at H[i] is too small, fix heap order using Heapify-up(H, i).
- 3. If element at H[i] is too large, fix heap order using Heapify-down(H, i).

```
Heapify-down(H,i):
  Let n = length(H)
  If 2i > n then
    Terminate with H unchanged
  Else if 2i < n then
    Let left = 2i, and right = 2i + 1
    Let j be the index that minimizes key [H[left]] and key [H[right]]
  Else if 2i = n then
    Let i = 2i
  Endif
  If kev[H[i]] < kev[H[i]] then
     swap the array entries H[i] and H[j]
     Heapify-down(H, i)
  Endif
```

Example of Heapify-down

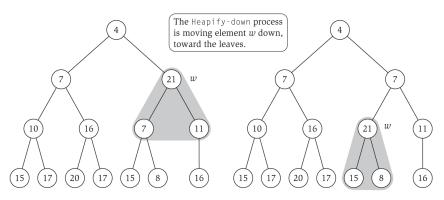


Figure 2.5 The Heapify-down process:. Key 21 (at position 3) is too big (on the left). After swapping keys 21 and 7, the heap violation moves one step closer to the bottom of the tree (on the right).

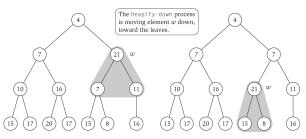


Figure 2.5 The Heapify-down process: Key 21 (at position 3) is too big (on the left). After swapping keys 21 and 7, the heap violation moves one step closer to the bottom of the tree (on the right).

- ▶ H is almost a heap with key of H[i] too big if there is a value $\alpha \leq \text{key}(H[i])$ such that decreasing key(H[i]) to α makes H a heap.
- Proof by reverse induction on i.
- ▶ Proof base case:




Figure 2.5 The Heapify-down process: Key 21 (at position 3) is too big (on the left). After swapping keys 21 and 7, the heap violation moves one step closer to the bottom of the tree (on the right).

- ▶ H is almost a heap with key of H[i] too big if there is a value $\alpha \leq \text{key}(H[i])$ such that decreasing key(H[i]) to α makes H a heap.
- Proof by reverse induction on i.
- ▶ Proof base case: 2i > n.
- Proof inductive step:

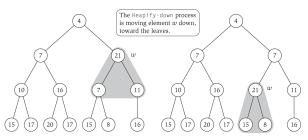


Figure 2.5 The Heapify-down process. Key 21 (at position 3) is too big (on the left). After swapping keys 21 and 7, the heap violation moves one step closer to the bottom of the tree (on the right).

- ▶ H is almost a heap with key of H[i] too big if there is a value $\alpha \leq \text{key}(H[i])$ such that decreasing key(H[i]) to α makes H a heap.
- Proof by reverse induction on i.
- ▶ Proof base case: 2i > n.
- ▶ Proof inductive step: after Heapify-down(H, i), H is a heap or almost a heap with the key of H[j] too big.

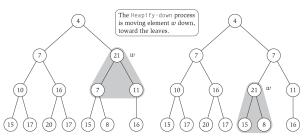


Figure 2.5 The Heapify-down process. Key 21 (at position 3) is too big (on the left). After swapping keys 21 and 7, the heap violation moves one step closer to the bottom of the tree (on the right).

- ▶ H is almost a heap with key of H[i] too big if there is a value $\alpha \leq \text{key}(H[i])$ such that decreasing key(H[i]) to α makes H a heap.
- Proof by reverse induction on i.
- ▶ Proof base case: 2i > n.
- ▶ Proof inductive step: after Heapify-down(H, i), H is a heap or almost a heap with the key of H[j] too big.
- Running time of Heapify-down(H, i) is $O(\log n)$.

Sorting Numbers with the Priority Queue

Sort

INSTANCE: Nonempty list $x_1, x_2, ..., x_n$ of integers.

SOLUTION: A permutation y_1, y_2, \dots, y_n of x_1, x_2, \dots, x_n such that $y_i \leq y_{i+1}$, for all $1 \leq i < n$.

Sorting Numbers with the Priority Queue

Sort

INSTANCE: Nonempty list x_1, x_2, \ldots, x_n of integers.

SOLUTION: A permutation y_1, y_2, \dots, y_n of x_1, x_2, \dots, x_n such that $y_i \leq y_{i+1}$, for all $1 \leq i < n$.

- ► Final algorithm:
 - ► Insert each number in a priority queue H.
 - ► Repeatedly find the smallest number in *H*, output it, and delete it from *H*.

Sorting Numbers with the Priority Queue

Sort

INSTANCE: Nonempty list x_1, x_2, \ldots, x_n of integers.

SOLUTION: A permutation y_1, y_2, \dots, y_n of x_1, x_2, \dots, x_n such that $y_i \leq y_{i+1}$, for all $1 \leq i < n$.

- Final algorithm:
 - Insert each number in a priority queue H.
 - Repeatedly find the smallest number in H, output it, and delete it from H.
- \triangleright Each insertion and deletion takes $O(\log n)$ time for a total running time of $O(n \log n)$.