

READ THIS NOW!

- Print your name in the space provided below. Code Form A on your Opscan. Check your SSN and Form Encoding!
- Choose the <u>single best answer</u> for each question some answers may be partially correct. If you mark more than one answer, it will be counted wrong.
- Unless a question involves determining whether given (++ code is syntactically correct, assume that it is valid. The given code has been compiled and tested, except where there are deliberate errors. Unless a question specifically deals with compiler #include directives, you should assume the necessary header files have been included.
- Be careful to distinguish integer values from floating point (real) values (containing a decimal point). In questions/answers which require a distinction between integer and real values, integers will be represented without a decimal point, whereas real values will have a decimal point, [1704 (integer), 1704.0 (real)].
- The answers you mark on the Opscan form will be considered your official answers.
- When you have completed the test, sign the pledge at the bottom of this page and turn in the test.
- This is a closed-book, closed-notes examination. No calculators or other electronic devices may be used during this examination. You may not discuss (in any form: written, verbal or electronic) the content of this examination with any student who has not taken it. You must return this test form when you complete the examination. Failure to adhere to any of these restrictions is an Honor Code violation.
- There are 25 questions, equally weighted. The maximum score on this test is 100 points.

Do not start the test until instructed to do so!

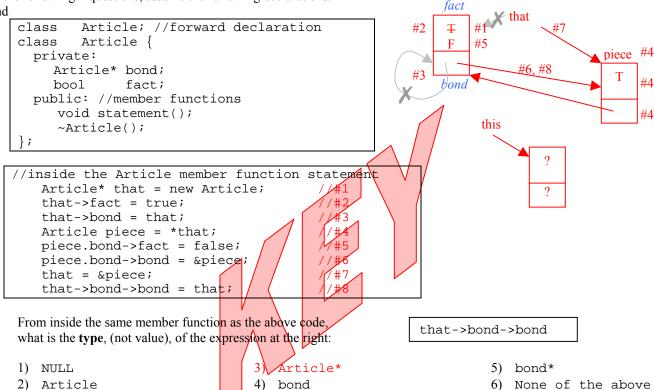
Print Name (Last, First)	<u>Solution</u>	
Pledge: On my honor, I have	e neither given nor received unauthorized aid on this examin	ation.
	N. D. Barnette	
	signature	

Form: A Page 1 of 10

I. Class Pointers

1.

For the following 4 questions, assume the following declarations:



2. From inside the same member function as the above code, which of the following statements could be used to change the Article object containing a false fact to a true fact (after the last statement above)?

```
1) piece.fact = true;
2) that->fact = true;
3) that->bond->fact = true;
6) None of the above
```

- 3. From inside the same member function as the above code, immediately before the function terminates, how many Article objects can be accessed?
 - before the function terminates, how many Article objects can be accessed?
 - 1) 1
 2) 2
 3) 3
 4) 4
 Don't forget to count the invoking object pointed to by the this pointer, (but never accessed in the code above).
- 4. Considering just the code above, after the member function, statement(), has completed execution, (i.e. went out of scope), how many Article objects would the destructor be executed upon?
 - 1) 1 Only the local static object, piece, is automatically destructed.

 3) 3 4) 4

 5) 0

 None of the above

Form: A Page 2 of 10

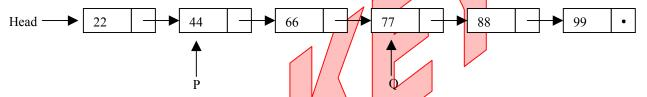
II. Linked List Class Manipulation

}//if

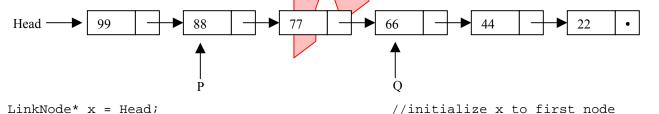
Consider the linked list class and list node declarations given below:

```
class ItemType {
                                             class LinkNode {
private:
                                             private:
   int Value;
                                                ItemType Data;
public:
                                                LinkNode* Next;
   ItemType();
                                             public:
   ItemType(int newValue);
                                                LinkNode();
   void setValue(int newValue);
                                                LinkNode(ItemType newData);
   int getValue() const ;
                                                bool setNext(LinkNode* newNext);
};
                                                bool setData(ItemType newData);
                                                ItemType getData() const;
                                                LinkNode* getNext() const;
                                             };
                                             LinkNode *Nead *P, *Q;
```

Assume that the member functions above have been implemented correctly to carry out the intended task. Also, assume that operations have been executed to create the initial list structure below:



For the next 4 questions, select missing statements for the client, (not class), ende segment below to transmogrify the above list into the list shown below:



```
LinkNode* y = Q - yetNext() - yetNext(); //5.
LinkNode* t;
if (x != NULL && y != NULL && x != y) {
                                                //check trivial cases
  do for (int i=0; i < 3; i++) { //test correction
    for (t=x; (t!=NULL && t->getNext()!=y); ) //hmmm what is
                                                //this for doing?
       t = t->getNext();
    //swap *x & *y
    int s = x->getData().getValue(); //6.
                                                //assign s to *x
    x-> setData(y->getData().getValue()); //7. //assign *x to *y
    y->setData(s);
    x = x-\text{sgetNext()};
                                                //increment x
                              ____; //8.
                                                //decrement y
  } while ( x->getData().getValue() > y->getData().getValue() );
```

This question contains an error. The correct answer to 7 should have been: setData(y->getData()); The setData() expects an ItemType parameter not an int, which means the following statement y->setData(s); is also passing the wrong parameter.

//initialize y to last node

Form: A Page 3 of 10

II. Linked List Class Manipulation (continued)

Select from the possible answers for the 4 questions given on the previous page.

1)	Q->Next->Next	2)	Q->getNext()->getNext()
3)	*x	4)	x->getData()
5)	x->getData().getValue()	6)	setData(y->getData().getValue())
7)	setData(y->Data.Value)	8)	y->getNext()
9)	t	10)	t->getNext()

In looking over the code I compiled to check this question, I see that I mistakenly left in the scope a typedef equating int to ItemType (which I needed to compile the code for section V.).

Discussion for Page 8 Section IV questions 17-20:

Parameterized construction of Miranda allocates a 'F' bool. Initialization (copy) construction of AJ allocates a 'F' bool. Default construction of Cobb allocates a 'T' bool. Parameterized construction of Hillary allocates a 'F' bool. Execution of DustPuppy and pass by value of Miranda results in a deep copy construction of a local Chief object. Changes to Chief affect the copy which is deallocated by the destuctor when DustPuppy terminates. Cobb assigned to Hillary results in a member-wise shallow assignment (& a memory leak) and pointer aliases. Setting and negating Hillary's bool results in Cobb's also being set due to the pointer alias.

Form: A Page 4 of 10

III. Separate Compilation

For the next three questions, consider a C++ program composed of three cpp files and three corresponding header files, as shown below, (the name of the file is in the first comment line of the file). All function calls are shown, as are all type declarations, function prototypes and some include directives. In the source and header files, there should be only one physical occurrence of a function prototype, and one physical occurrence of a type declaration. Do not assume that any preprocessor directives are used but not shown.

```
// main.h
                                                      // Exam2.cpp
                                                      #include "Exam2.h"
class mClass {
   //. . .
                                                      void Exam2(Class2& C2obj) {
                                                          //. . .
// main.cpp
#include "main.h"
                                                      // Class2.h
                        //Line 9
                                                                              //Line 11
                        //Line 10
                                                      //. . .
                   9: When main.cpp is compiled the
                                                      class Class2
void main() {
                   inclusion of Class2 is necessary for
   Class2 C;
                                                        private:
                   the first declaration in main().
   Exam2(C);
                                                            mClass
                                                                     MObj;
   //. .
                   10: The inclusion of Exam2 is
}//end main
                   required to provide access to Exam2()
                   for invocation.
                                                         Class2.cpp
   // mClass me
                                                      #include "Class2.h"
                   Note: if answers to 9 & 10 are
                   swapped then compilation of main.cpp
                                                          // 21ass2 member Functions
// Exam2.h
//. . .
                   causes an undeclared Class2 error
void Exam2(Clas
                   since its the parameter type in Exam2.
```

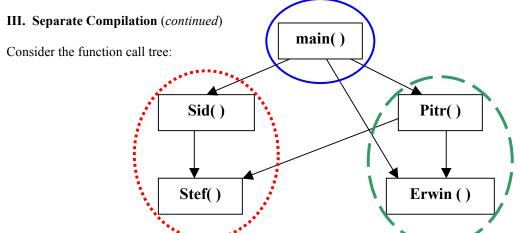
- 9. If the organization shown above is used, and no preprocessor directives are added, which of the following include directives should replace the underscores at Line 9 above so that main.cpp can be successfully compiled?
 - 1) Nothing. 2) #include "main.h"
 - 3) #include "Exam2.h "
 - 4) #include "Class2.h"

- 5) #include "Exam2.cpp"
- 6) #include "Class2.cpp"
- 7) None of these.
- 10. If the organization shown above is used, and no preprocessor directives are added, which of the following include directives should replace the underscores at Line 10 above so that main.cpp can be successfully compiled?
 - 1) Nothing.
 - 2) #include "main.h"
 - 3) #include "Exam2.h "
 - 4) #include "Class2.h"

- 5) #include "Exam2.cpp"
- 6) #include "Class2.cpp"
- 7) None of these.
- 11. If the organization shown above is used, and no preprocessor directives are added, which of the following include directives should replace the underscores at Line 11 above so that Class2.cpp can be successfully compiled?
 - 1) Nothing.
 - 2) #include "main.h"
 - 3) #include "Exam2.h
- 11: Class2 uses the mClass type which is declared in
- main.h

- 4) #include "Class2.h"
- 5) #include "Exam2.cpp"
- 6) #include "Class2.cpp"

Form: A Page 5 of 10



Assume that the software system is to be decomposed for compilation into three separate source files: main.cpp, Sid.cpp, and Pitr.cpp, and accompanying header files of the same names. The function definitions are to be placed in the various cpp files as shown below along with the corresponding code for the files.

FN definition locations

III delilileleli lecaelelib				
Definition for:	Goes in:			
main()	main.cpp			
Sid()	Sid.cpp			
Stef()	Sid.cpp			
Pitr()	Pitr.cpp			
Erwin()	Pitr.cpp			

Scott separate compilation unit

```
//Pitr.h
void Pitr (/* parameters */);

// Pitr.dpp
#include Pitr.h"
void Erwin(/* parameters */);

void Pitr (/* parameters */){
    Pitr's code
    Erwin();
    Stef();

void Erwin ( /* parameters */){
    // Erwin's code
    Erwin( /* parameters */);
}
```

Sid separate compilation unit main separate compilation unit

```
//Sid.h
                                           //main.h
void Sid ( /* parameters */ );
                                           /* main declarations */
int greg;
// Sid.cpp
                                           //main.cpp
#include "Sid.h"
                                           #include "main.h"
                                           #include "Sid.h"
void Stef ( /* parameters */ );
                                           void main() {
void Sid ( /* parameters */ ){
// Sid's code
                                              Sid ( /* parameters */ );
  Stef( /* parameters */ );
                                              Pitr ( /* parameters */ );
                                              Erwin( /* parameters */ );
void Stef ( /* parameters */ ){
                                           }
// Stef's code
```

Form: A Page 6 of 10

III. Separate Compilation (continued)

Assume that there are no global type and no global constant declarations, (and also no global variables of course). Answer the following questions with respect to the above compilation organization and the goals of achieving information hiding and restricted scope:

- Assuming the partial code above was completed and contained no syntax errors, if **only** "Pitr.cpp" is **compiled** (not built) within Microsoft Visual C++, which of the following type of errors would open as the complete of the following type of errors would open as the complete of the complete of the following type of errors would open as the complete of the comple
 - 1) Compilation error C2065: Erwin : undeclared identifier
 - 2) Compilation error C2065: Stef : undeclared identifier
 - 3) Compilation error C2001: missing main function.
 - 4) No errors would be generated.

12: When Pitr.cpp is compiled the call to Stef(), [shown on the call tree], requires that the prototype for Stef be in the same scope.

13. Which of the following prototypes should be moved from its unit source.cpp file to the unit header.h file?

```
1) void Sid ( /* parameters */ );

Since Erwin() is called by main() which is in another .cpp file.

2) void Pitr( /* parameters */ );

4) void main ( );
```

- In addition to the include directives listed above, where else **should** Pitr. h' be included?
 - (1) main.h
- (3) Sid.h
- (2) main.cpp
- (4) Sid.cpp

(5)/Pitr.h (6)/nowhere else

(5) nowhere

14: main() contains a call to Erwin() so the header for the file containing it needs to be included..

- 15. In addition to the include directives listed above, where else should "Sid. h" be included?
 - (1) main.h
- (3) Pitr.cpp
- (2) Pitr.h
- (4) Sid.h

15: Pitr() contains a call to Stef() so the header for the file containing it needs to be included..

16. Assume all the code above was completed and contains no syntax or compilation errors. Further, assume that all of the header files have appropriate conditional compilation directives surrounding their contents. When the project containing the files is built within Microsoft Visual C++, which of the following linker errors would occur:

```
1) error LNK2015: multiple refinitions for identifier 'Stef'
```

- 2) error LNK2015: multip definitions for identifier 'Erwin'
- 4) No errors would be newated.

16: I decided to omit this question, (which is why I set any response to be treated as correct). I mistakenly left in the line that you were to assume no global variables, when in fact greg in Sid.h is a global variable which would cause a classic linking error.

Form: A Page 7 of 10

IV. Object Manipulations

Assume the following class declaration and implementation:

```
class IlliadUF {
                                               bool IlliadUF::getTF() const {
private:
                                                  return(*unix);
   bool* unix;
public:
                                               void IlliadUF::setTF(bool truth) {
   IlliadUF();
                                                   *unix = truth;
   IlliadUF(bool LordCrud);
   IlliadUF(const IlliadUF& Mike);
   bool getTF() const;
                                               IlliadUF::IlliadUF
   void setTF(bool truth);
                                                          (const IlliadUF& Mike) {
   ~IlliadUF();
                                                  unix = new bool(*Mike.unix);
};
IlliadUF::IlliadUF () {
                                               Illiaduf:: VI liaduf () {
   unix = new bool(true);
                                                   delete unix;
IlliadUF::IlliadUF (bool LordCrud) {
                                                          Miranda
   unix = new bool(LordCrud);
                                                                                  - Hillary
}
                                                                           F
   Given the following code:
   void DustPuppy(IlliadUF Chief);
                                                                 AJ
   void main() {
                                                                                     Т
      IlliadUF Miranda(false), AJ =/Niranda/
                                                                          Cobb
      IlliadUF Cobb, Hillary(true);
                                                           F
      DustPuppy(Miranda);
      Cobb = Hillary;
      Hillary.setTF(!Hillary.getTF());
      cout << boolalpha; //stream modifier to output true/false for bools</pre>
      cout << "Contents of Miranda is:" << Miranda.getTF() << endl;</pre>
                                                                             //LINE 1
      cout << "Contents of AJ is:"</pre>
                                         << AJ.getTF()
                                                               << endl;
                                                                             //LINE 2
      cout << "Contents of Cobb is:"</pre>
                                          << Cobb.getTF()
                                                               << endl;
                                                                             //LINE 3
      cout << "Contents of Hillary is:" << Hillary.getTF() << endl;</pre>
                                                                             //LINE 4
   void DustPuppy(IlliadUF Chief) { Chief.setTF(!Chief.getTF()); }
```

For the next 4 questions, select your answers from the following:

1) true 3) Execution Error 2) false 4) None of these

See page 4 for problem discussion.

17. What bool value is output by the call Miranda.getTF() in LINE 1 above? 2) false 18. What bool value is output by the call AJ.getTF() in LINE 2 above? 2) false 19. What bool value is output by the call Cobb.getTF() 2) in LINE 3 above? false 20. What bool value is output by the call Hillary getTF() in LINE 4 above? 2) false

Form: A Page 8 of 10

The 4 objects in main() and the copy of Chief() in

21. In the above code, immediately before main() goes out of scope, what is the total number of IlliadUF objects that has been dynamically allocated, (include in the count any that have been allocated and destructed).

```
(1) 1 (3) 3 (5) 5 (7) 7 (9) 0
(2) 2 (4) 4 (6) 6 (8) 8 (10) None of the above
```

V. Recursion

Assume that the LinkNode and LinkList classes discussed in class have been implemented correctly and are available for use. The LinkList and LinkNode interfaces are given below:

```
#include "LinkNode.h"
                        // for node declaration
#include "Item.h"
class LinkList {
private:
   LinkNode* Head;
                      // points to head node in list
   LinkNode* Tail;
                      // points to tail node in list
   LinkNode* Curr;
                      // points to "current" node
public:
   LinkList(); //constructor
                                                 //LinkNode.h
   LinkList::LinkList(const LinkList& Source);
                                                 #include "Item.h"
   LinkList& LinkList::operator=
                                                 class LinkNode {
             (const LinkList& otherList);
                                                 private:
   ~LinkList();//destructor
                                                              Data; //data "capsule"
                                                    Item
   bool isEmpty() const;
                                                    LinkNode* Next; //pointer next
  bool inList() const;
                                                 node
  bool PrefixNode(const Item& newData)
                                                 public:
  bool Insert(const Item& newData);
                                                    LinkNode();
  bool Advance();
                                                    LinkNode(const Item& newData);
  void gotoHead();
                                                    void setData(const Item& newData);
   void gotoTail();
                                                    void setNext(LinkNode* const
  bool DeleteCurrentNode();
                                                 newNext);
  bool DeleteValue(const Item& Target);
                                                    Item getData() const;
   Item getCurrentData() const;
                                                    LinkNode* getNext() const;
   void setCurrentData(const Item& newData);
                                                 };
```

Assume that the Item type has been typedef'd to be equivalent to an int and that each node of the list holds one digit of an integer number. If the list stores a date then we might wish to code a recursive function to determine if the date is a palindrome. A palindrome is something that is the same forwards as backwards. For example, the date 10 02 2001 would be a palindromic date, (Europeans list the day first, so for them 20 02 2002 would be a palindromic date).

Given the following, incomplete, palidrome list class member functions:

```
bool LinkList::ListPalindrome() {
    //setup function for Palindrome which does the real work
    if ( ! isEmpty() ) {
        gotoHead();
        bool palin = Palindrome();
        for (; (Tail->getNext() != NULL); Tail = Tail->getNext());
        return ( palin );
    } else
        return (false);
```

Form: A Page 9 of 10

```
} // ListPalindrome
bool LinkList::Palindrome() {
                                         Curr starts at the beginning of the list and tail at the end.
   LinkNode* tmp;
                                         Elements are compared and if matched Curr advances
   if (__
                          _) //22.
                                         forward and tail is moved backward.
       return true;
   if
      (___
                          _) //23.
       return (false);
   Advance();
   for (tmp = Curr; tmp->getNext() != Tail; tmp = tmp->getNext()) ;//null for
                          _; //24.
   return( Palindrome() );
} // Palindrome
```

- 22. Select from the missing statements below to correctly fill in the blank for line numbered //22. in the above code to correctly satisfy the first base case of the Palindrome function?
 - If Curr and Tail are ever pointing to 1) Head == NULL the same node then it is the only one 2) Head == Tail remaining and thus list is a palindrome 3) Curr == NULL since this single element equals itself.
- Curr == Head
- Curr = # Tail
- None of the above
- Select from the missing statements below to correctly full in the blank for line numbered //23. in the above code to 23. correctly satisfy the second base case of the Palindrome function?
 - 1) Head->getData() == Tail->getData()
 - 2) Head->getData() != Tail->getData()
 - 3) getCurrentData() == Tail->getData()
 - 4) getCurrentData() != Tail->getData()

If the nodes that Curr and Tail are pointing to do not contain equal items then the list cannot be a palindrome.

- Select from the missing statements below to correctly fill in the blank for line numbered //24. in the above code to 24. correctly setup the recursive call to the Palindrome function?
 - 1) Head = tmp 2) Curr = tmp

 - 3) Tail = tmp

tmp traverses the list until it points to the node that precedes the tail pointer, which is used to move tail backwards through the list.

- 4) Head = Curr
- 5) Tail == Curr
- 6) None of the above
- 25. Which of the recursive problem solution methods is the Palindrome () function an example?
 - 1) Tail (going up) recursion
 - 2) Head (going down) recursion
 - 3) Middle Decomposition

- 4) Edges & Center Decomposition
- 5) Backtracking
- 6) None of the above









Page 10 of 10 Form: A